DTC	B1632/81	Lost Communication with Driver Side Rear Air- bag Sensor
DTC	B1633/81	Driver Side Rear Airbag Sensor Initialization Incomplete

# DESCRIPTION

The side airbag sensor LH and the rear airbag sensor LH consist of parts including the diagnostic circuit and the lateral deceleration sensor.

When center airbag sensor assembly receives signals from the lateral deceleration sensor, it determines whether or not the SRS should be activated.

DTC B1632/81 and B1633/81 are set when a malfunction is detected in the side airbag sensor LH or rear airbag sensor LH circuit.

DTC No.	DTC Detection Condition	Trouble Area	_ 6
B1632/81 B1633/81	<ul> <li>Center airbag sensor assembly detects open circuit signal in side airbag sensor LH circuit or rear airbag sensor LH circuit for 2 seconds,</li> <li>Side airbag sensor LH malfunction</li> <li>Rear airbag sensor LH malfunction</li> <li>Center airbag sensor assembly malfunction</li> </ul>	<ul> <li>Floor wire No.2</li> <li>Side airbag sensor LH</li> <li>Rear airbag sensor LH</li> <li>Center airbag sensor assembly</li> </ul>	

# WIRING DIAGRAM

**RS-72** 

# **INSPECTION PROCEDURE**

## NOTICE:

1

In order to prevent unexpected airbag deployment, disconnect the following connectors before inspecting parts such as wire harnesses, if the application of tester probes to the center airbag sensor assembly connector is necessary.

- 1. Turn the ignition switch off.
- 2. Disconnect the negative (-) terminal cable from the battery, and wait for at least 90 seconds.
- 3. Disconnect the connector from the center airbag sensor assembly.
- 4. Disconnect the connectors from the steering pad.
- 5. Disconnect the connectors from the front passenger airbag assembly.
- 6. Disconnect the connector from the front seat outer belt assembly LH.
- 7. Disconnect the connector from the front seat outer belt assembly RH. HINT:

Skip the following steps if side airbags and curtain shield airbags are not fitted.

- 8. Disconnect the connector from the front seat side airbag assembly LH.
- 9. Disconnect the connector from the front seat side airbag assembly RH.
- 10.Disconnect the connector from the curtain shield airbag assembly LH.
- 11.Disconnect the connector from the curtain shield airbag assembly RH.

## CHECK CONNECTORS (SIDE AIRBAG SENSOR LH - REAR AIRBAG SENSOR LH)

- (a) Turn the ignition switch off.
- (b) Disconnect the negative (-) terminal cable from the battery, and wait for at least 90 seconds.
- (c) Disconnect the floor wire No.2 connectors from the side airbag sensor LH and the rear airbag sensor LH.

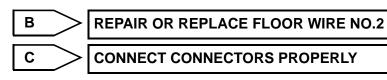
(d) Check the floor wire No.2 connectors and terminals (on the side airbag sensor LH and the rear airbag sensor LH sides) and check that the connectors are properly connected.

### Result

Α

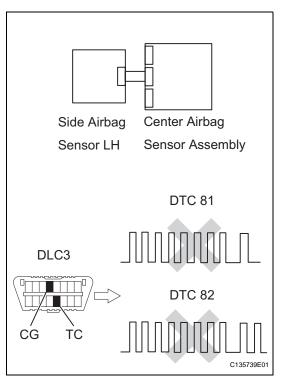
2

Result	Proceed to
No problem.	A
Connectors or terminals incorrect.	В
Connectors connected improperly.	C



RS

# CHECK SIDE AIRBAG SENSOR LH



- (a) Connect the connector to the center airbag sensor assembly.(b) Interchange the side airbag sensor LH with the side
- (c) airbag sensor RH and connect the connectors to them.(c) Connect the negative (-) terminal cable to the battery,
- and wait for at least 2 seconds.
- (d) Turn the ignition switch to the on position, and wait for at least 60 seconds.
- (e) Clear the DTCs stored in the memory (See page RS-36).
- (f) Turn the ignition switch to the lock position.
- (g) Turn the ignition switch to the on position, and wait for at least 60 seconds.
- (h) Check for DTCs (See page RS-36).

### Result

Result	Proceed to
DTC B1632/81 or B1633/81 is output.	A
DTC B1637/82 or B1638/82 is output.	В
DTCs B1632/81, B1633/81, B1637/82 and B1638/82 are not output.	C

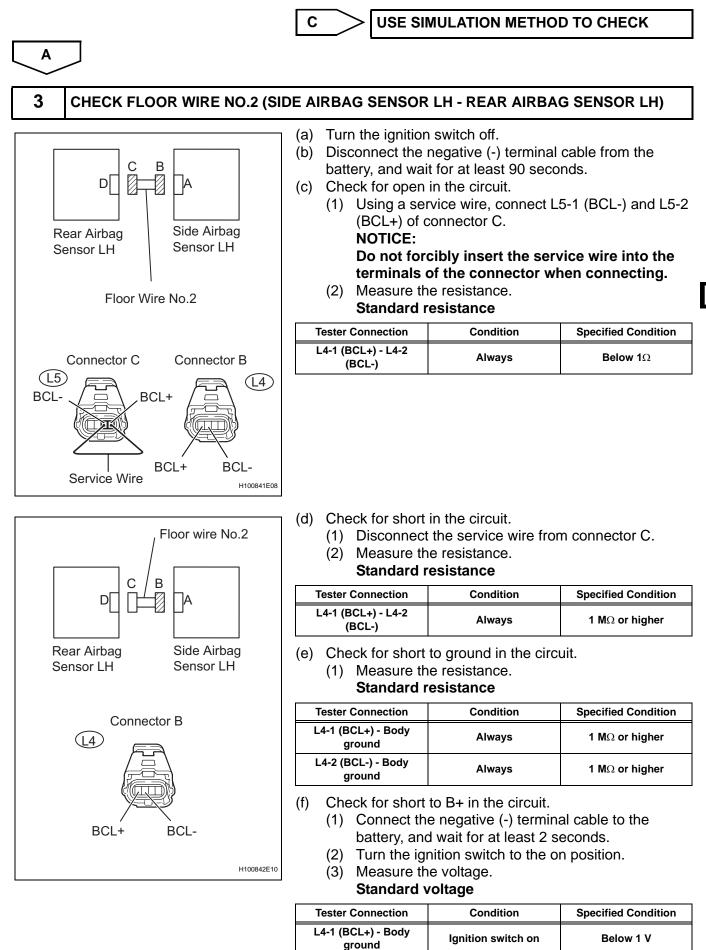
HINT:

DTCs other than DTC B1632/81, B1633/81, B1637/82 and B1638/82 may be output at this time, but they are not related to this check.



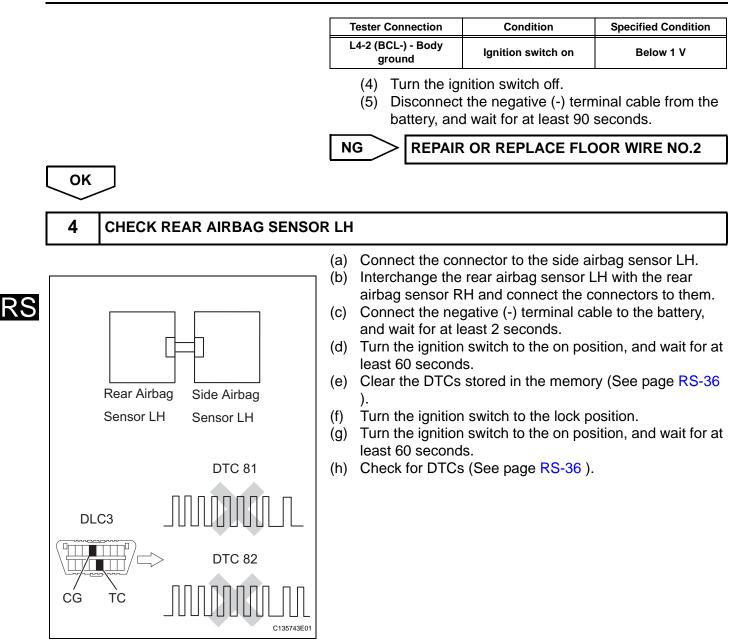
### **REPLACE SIDE AIRBAG SENSOR LH**

#### SUPPLEMENTAL RESTRAINT SYSTEM - AIRBAG SYSTEM



RS-97

RS



#### Result

Result	Proceed to
DTC B1632/81, B1633/81, B1637/82 and B1638/82 are not output.	A
DTC B1632/81 or B1633/81 is output.	В
DTC B1637/82 or B1638/82 is output.	C

#### HINT:

DTCs other than DTC B1632/81, B1633/81, B1637/82 and B1638/82 may be output at this time, but they are not related to this check.





**USE SIMULATION METHOD TO CHECK** 

RS